## PRODUCT ID: 7383

Outdoor Blank-out LED Direct-view Sign

MODEL TCL714RG-225H/120-277VAC



DIMENSIONS 7" H x 14" W x 2.5" D (est. 4.257 lbs)

CLASS CLASS: TCL Series Control Method: Switch (not included) or external relay.

### CONSTRUCTION

Cabinet: 1-piece, corrosion resistant, extruded aluminum frame, 2.5" deep. Face Material: Injection molded, impact resistant Lexan hood with Lexan lenses Faces: Single Faced Sign Finish: Duranodic Bronze Mounting Channel: None

## ELECTRICAL

Flashing: Not Included Input Voltage: 120-277 VAC UL/cUL Listed: Listed for wet locations

#### MESSAGE

Illumination: Super bright direct view LEDs. Message blanks out when off. Sign Messages: See message table below

MESSAGE
LED/COLOR
HEIGHT
AMPS

Red Indicator Dot
Red Wide Angle LED
4.0"
0.0330.014

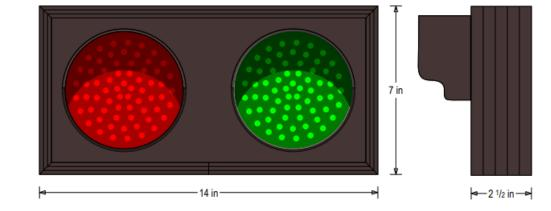
Green Indicator Dot
Green Wide Angle LED
4.0"
0.0530.023

NOTE: Above messages are independently controlled.

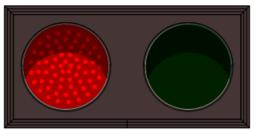
Image: Control Det Control Contro Control Control Control Control Control Control Control

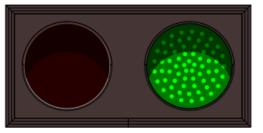
# **Product View**

NOTE: Sign image may not exactly represent the finished product. For illustration purposes only.



## Sample Display Options





Frame Detail

